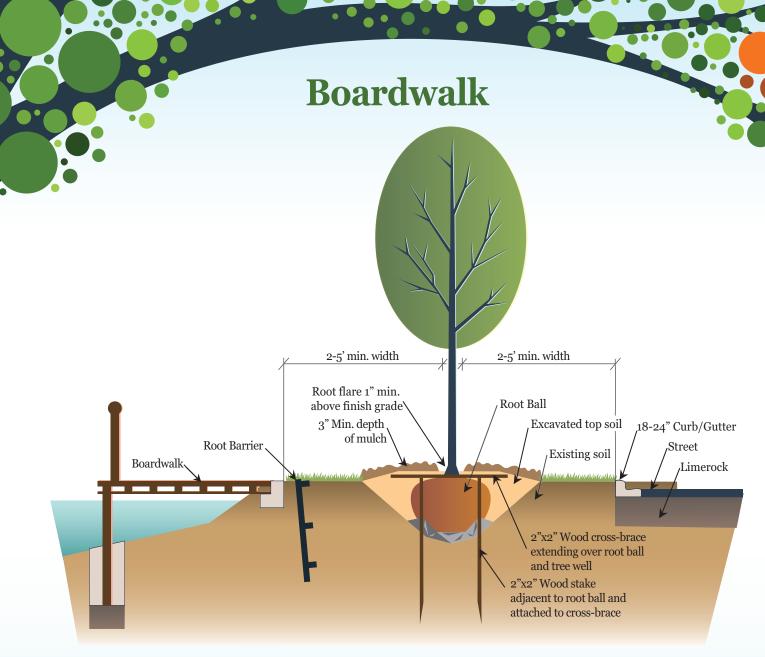
Tree Planting Tree Tree Well Root Ball 2"x2" Wood cross-brace extending over root ball and tree well 2"x2" Wood stake adjacent to root ball and attached to cross-brace Plan Not to Scale 2-5' min. width 2-5' min. width Root flare 1" min. Root Ball above finish grade\ Excavated 3" Min. depth top soil of mulch **Root Barrier** Existing soil Sidewalk λιλωμοάλισοιλου 2"x2" Wood cross-brace 18-24" Curb/Gutter extending over root ball Street and tree well Limerock 2"x2" Wood stake adjacent to root ball and attached to cross-brace **Tree Planting Detail**Not to Scale





Boardwalk Detail Not to Scale



Add-A-Pave <u>2-5' min.</u> width 2-5' min. width Loose decorative aggregate wedge Chameleon Ways Addapave Tree Pit Geo-textile fabric Root Barrier #57 Stone (optional) Planted tree per Base Course, / landscape plans Sidewalk Curbing Street **Add-A-Pave Detail**

Add-A-Pave Detail

Not to Scale



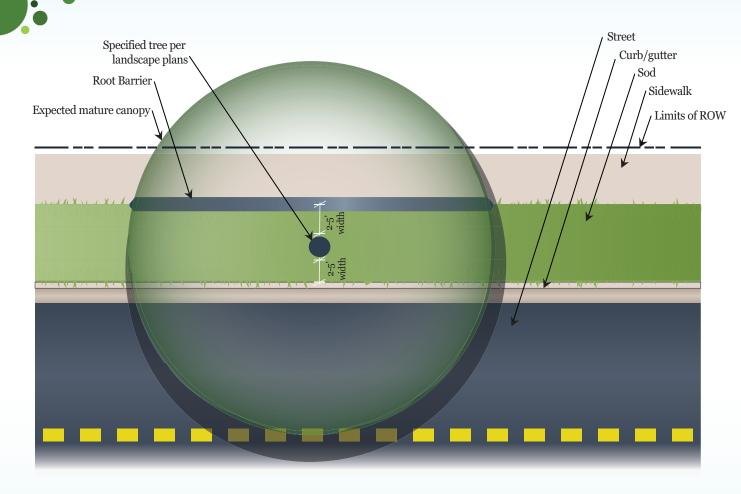
Flexi-Pave 2-5' min. width 2-5' min. width Loose rubber granule Nominal flexible Geo-textile fabric porous paving **Root Barrier** #57 Stone (optional) Planted tree per landscape plans Base Course, Sidewalk Curbing Street

Flexi-Pave Detail
Not to Scale



Root Barrier Plan

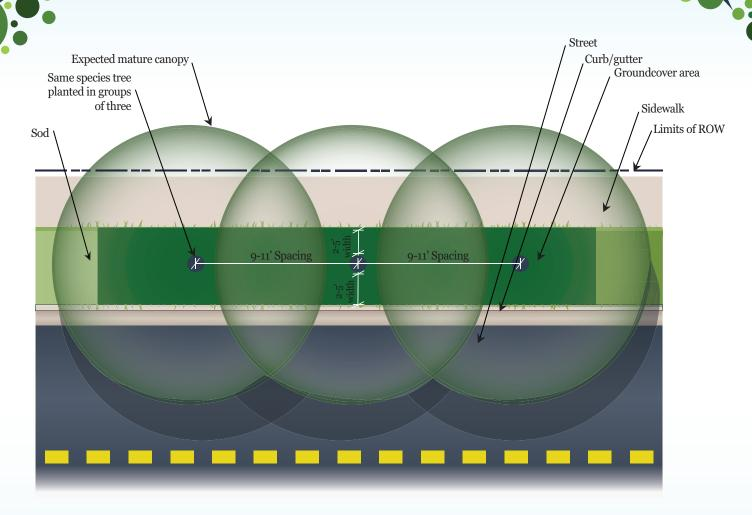
for Small Trees Within Narrow R.O.W. Plantings



Root Barrier Plan For Small Trees Within Narrow R.O.W. Plantings $Not \ to \ Scale$



Spacing Planfor Small Trees Within Narrow R.O.W. Plantings



Spacing Plan for Small Trees Within Narrow R.O.W. Plantings Not to Scale

